Efficacy of CB-012, a Novel Antiviral Fc-Conjugate, Against Influenza A (H1N1) in a Lethal Mouse Model of Severe Combined Immunodeficiency (SCID)

J. Levin, T. Lam, A. Borchardt, K. Amundson, J. Donatelli, J. Fortier, S. Döhrmann, E. Abelovski, J. Cole, V. Ong, L. Tari

Cidara Therapeutics, San Diego, CA, USA

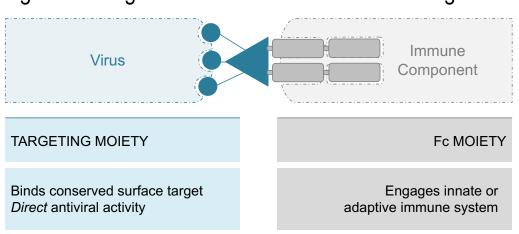
Les Tari, PhD
Cidara Therapeutics, Inc.
6310 Nancy Ridge Drive, Suite 101
San Diego, CA, USA
Itari@cidara.com



INTRODUCTION

Cidara Therapeutics is developing a new generation of antivirals that couple potent, small molecule antiviral agents to the effector domain (Fc) of a human IgG1 antibody (Fig. 1). These long-acting, antiviral Fc-conjugates (AVCs) inhibit the viral replication cycle while simultaneously engaging the immune system. The long half-lives and potent, intrinsic antiviral activities of AVCs make them well suited for potential use as preventative agents in patients with significant immunodeficiencies. CB-012 is an AVC candidate with broad-spectrum influenza A/B coverage undergoing evaluation for use in both immune-competent and -deficient populations.

Figure 1. CB-012 comprises a stable conjugate of multiple copies of a surface-acting antiviral agent with the Fc domain of human IgG1



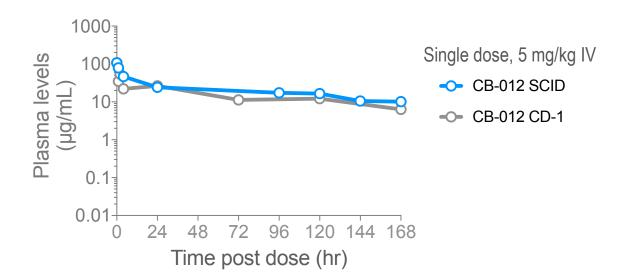
METHODS

- Single-dose pharmacokinetics were studied after dosing in mouse (5 mg/kg, IV). Plasma samples were collected at selected times and concentrations were measured using ELISA.
- Efficacy was evaluated in male BALB/c scid mice (~7 wks) (Jackson Labs, #001803) challenged intranasally with 3x the LD₉₅ of influenza A/Puerto Rico/8/1934 (H1N1). CB-012 was administered intravenously as a single IV dose: 0.3, 1, or 3 mg/kg two hours after viral challenge. Body weights (BW) were monitored daily for 5 weeks, with 20% BW loss recorded as mortality.

RESULTS

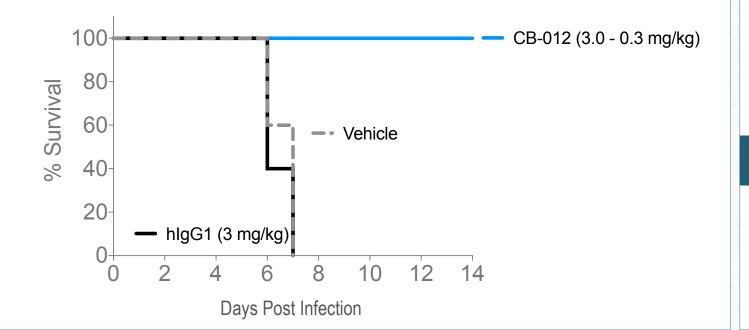
CB-012 displays comparable PK profiles in immune competent and immune compromised mice (Fig. 2). CB-012 administered intravenously to SCID and CD-1 (immune competent) mice at 5 mg/kg demonstrated similar PK profiles. The two-phase PK profiles comprise 24-hour distribution phases followed by a shallow elimination phase. CB-012 plasma levels remained high (~10 μ g/ml) relative to C_{max} levels over the one week course of the study.

Figure 2. Pharmacokinetics of CB-012 in BALB/c *scid* mice and CD-1 immune competent mice



CB-012 is effective in preventing mortality in immune competent mice challenged with a lethal dose of influenza, using a single, low IV dose (Fig. 3). In vivo activity of CB-012 was determined in wild-type BALB/c mice. Animals receiving a single IV dose of CB-012 two hours post viral challenge were fully protected at doses as low as 0.3 mg/kg out to 40 days (only 14-day survival is shown).

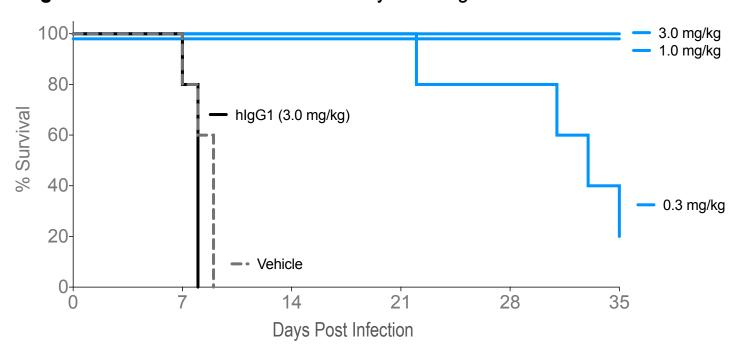
Figure 3. CB-012 efficacy in a lethal model of influenza A (H1N1) in immune competent BALB/c mice.



RESULTS (cont'd)

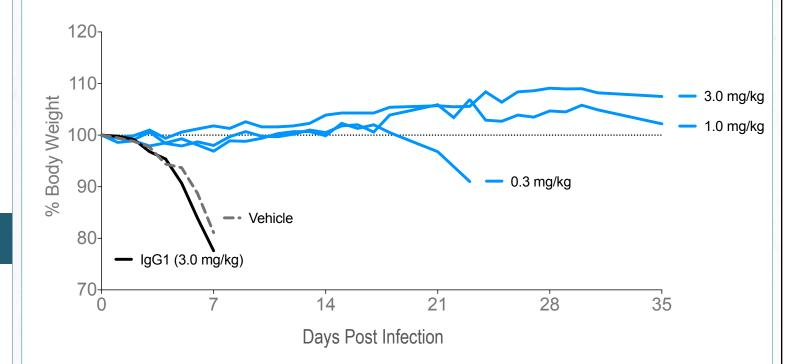
CB-012 demonstrates long lasting protection in a severe model of immunodeficiency (Fig. 4). SCID mice receiving a single IV dose of CB-012 as low as 1 mg/kg were fully protected out to 35 days.

Figure 4. Survival of SCID mice lethally challenged with influenza A.



CB-012 demonstrates long lasting protection in a severe model of immunodeficiency (Fig. 5). SCID mice receiving a single IV dose of CB-012 as low as 1 mg/kg retained their body weights throughout the course of the experiment.

Figure 5. Body weights of SCID mice lethally challenged with influenza A.



CONCLUSIONS

- CB-012 displays long systemic exposure in SCID mice that translates to a long duration of action and efficacy in a treatment model.
- The potent, intrinsic antiviral activity of CB-012 is sufficient to protect mice against lethal influenza infection, even in a severely immunodeficient background, at doses similar to those required to protect immune competent mice.
- This study underscores the potential of CB-012 for prevention and treatment of influenza in immune-senescent and immunecompromised subjects.

REFERENCES

- 1. Ong V, et al. Preclinical efficacy, pharmacokinetics, and safety of CB-012, a novel antiviral Fc-conjugate against influenza. Presented at Options X (2019). Abstract 10973.
- 2. Locke JB, et al. Novel antiviral Fc-conjugate CB-012 demonstrates potent activity in cytopathic effect (CPE) and viral growth inhibition assays against influenza A and B strains. Presented at Options X (2019). Abstract 10974.
- 3. Levin J, et al. Efficacy of CB-012, a novel antiviral Fc-conjugate, in lethal mouse models of oseltamivir-sensitive and -resistant influenza A H1N1 and H3N2 isolates. Presented at Options X (2019). Abstract 10979.
- 4. Döhrmann S, et al. Fc-mediated effector function contributes to potency of novel antiviral Fc-conjugate CB-012 Presented at Options X (2019). Abstract 11094.

ACKNOWLEDGEMENTS

Editorial support was provided by Tressa Chung (Scribant Medical) with funding by Cidara Therapeutics.

